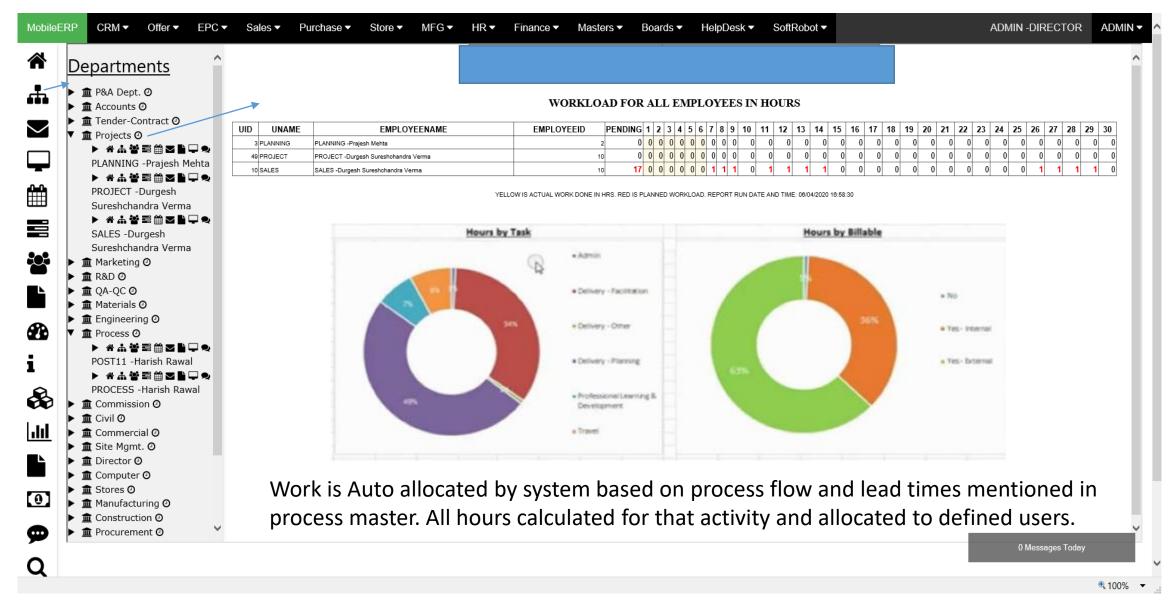


DIRECTOR / TOP MANAGEMENT MODULE

MOBILEERP 2020

www.mobileerp.in

Access to Department wise Employee Workloads in daily hours



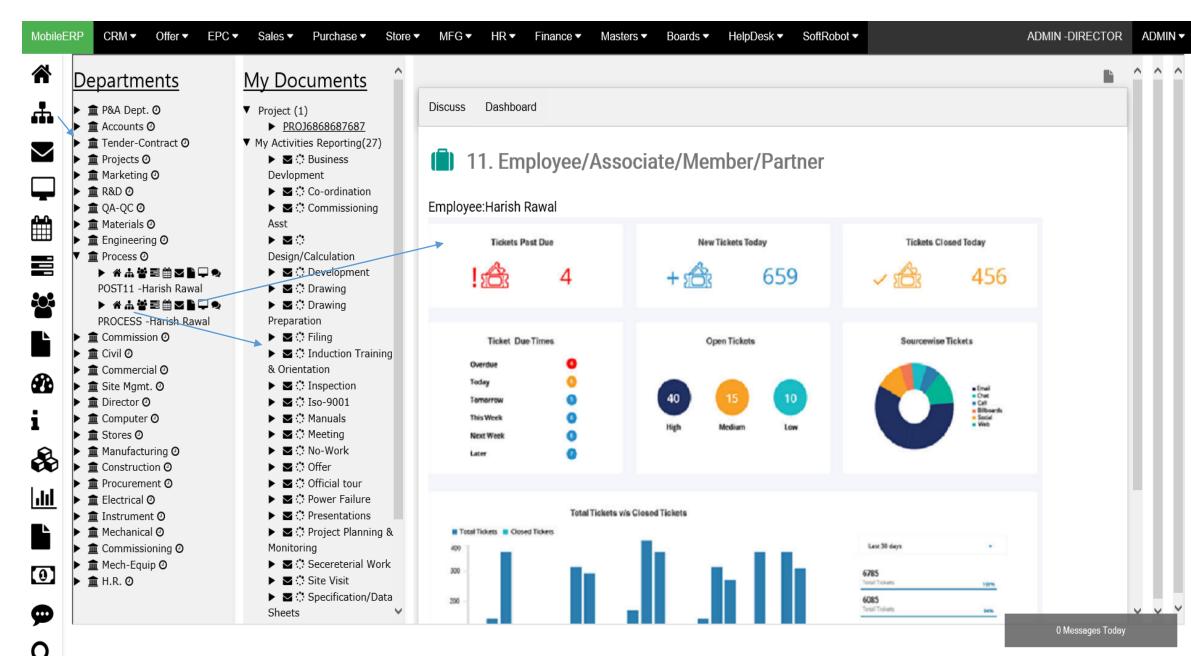
Find out which employees are FREE and to whom you can load with work during a month. Also find Pending work hrs

Access to any Employee Monthly Timesheet

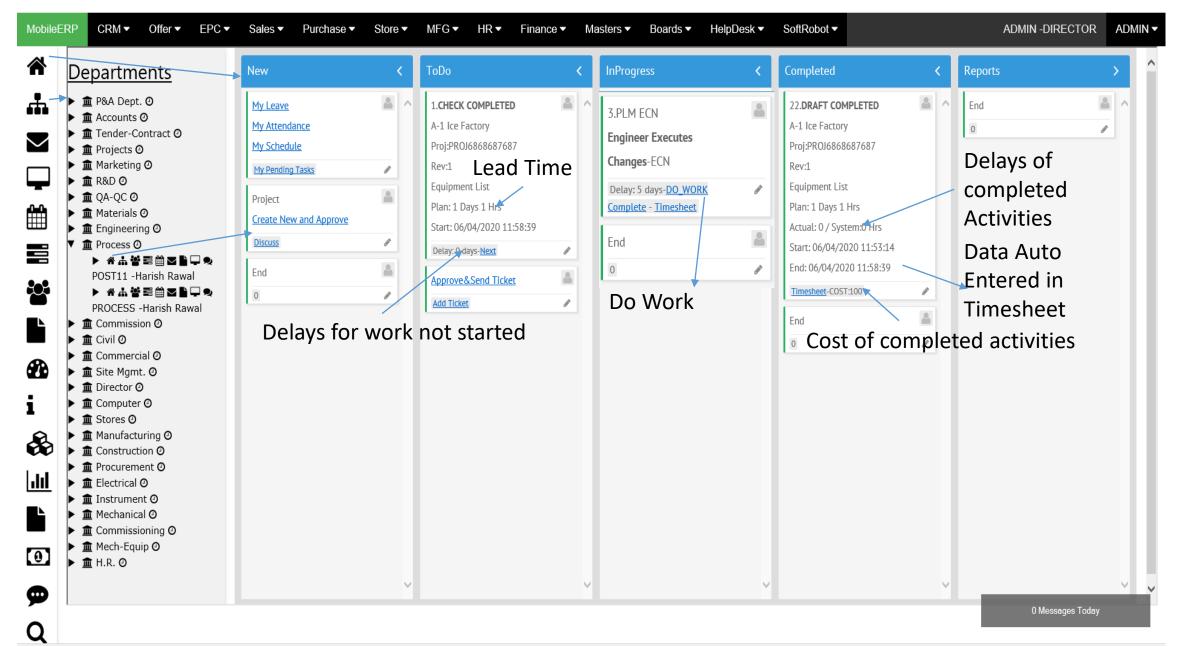
Departments	MY W	ORK TIMESHEE	T SCHEDUL	lar fo	R 6/4/2020						
	/ ACTIVI	TY:Filing									
 ▶ <u>m</u> P&A Dept. ② ▶ m Accounts ③ 	Select Su	ıb Activity: Filing 🗸 I	Day: 06/04/20	20							
▶ m Tender-Contract ②	Start tim	e: 10:00	End time	e: 11:00	Enter	My Work					
 ▶ m Projects Ø ▶ m Marketing Ø 	ATT	TENDANCE CHART			NON-PROJECT CHART				PROJECT CH/	ART	
▶ <u>m</u> R&D O ▶ <u>m</u> QA-QC O	DAY	ATTENDANCE	TIME PF	ROJECT	ACTIVITIES SUB		TIME	PROJECT	ITEM	TASK	MINUTES
 ▶ materials ▶ materials ▶ materials 	1	FD			ACTIVI	TIES	8-9				
✓ m Process ②	> 2	FD	8-9				9-10				
▶ 券୷상≅≝⊠∎早२	£		9-10								
POST11 -Harish Rawal 🕨 📽 🏝 🖗 🗢	<u>3</u>	FD	10-				10-11	PROJ6868687687	Equipment List	DRAFT COMPLETED	60
PROCESS -Harish Rawal	4	FD	11				11-12	PROJ6868687687	Equipment List	DRAFT COMPLETED	60
 ▶ m Commission ② ▶ m Civil ③ 	<u>5</u>	5	11-				12-13				
 ▲ Commercial ② 	<u>6</u>	FD	12				13-14				
🕨 🏛 Site Mgmt. 🕐			12-								
 ▶ <u>m</u> Director ② ▶ <u>m</u> Computer ③ 	Ζ	FD	13				14-15				
► m Stores ⊘	<u>8</u>	FD	13-				15-16				
 ▶ <u>m</u> Manufacturing ② ▶ <u>m</u> Construction ③ 	<u>9</u>	FD	14				16-17				
► m Construction ♥ ► m Procurement ♥	<u>10</u>	FD	14-	GEN	VERAL ACTI	VITIES	17-18	PROJE	CT RELATE	D ACTIVITIE	S
Electrical O			15								
 ▶ <u>m</u> Instrument ② ▶ <u>m</u> Mechanical ③ 	<u>11</u>	FD	15-				18-19	T 1.1.1.1.1			
🕨 🏛 Commissioning 🛛	<u>12</u>	S	16				19-20	This data	a is auto e	ntered on	
▶ 🏛 Mech-Equip O ▶ 🏛 H.R. O	<u>13</u>	FD	16-				20-21	recordin	g of proje	ct activity do	one
– <u>ш</u> п.к. 🕑	<u>14</u>	FD	17				21-22			-	

Find out what work was done by which employee at what times

Access every employee Work Dashboards, Projects and Activities



Access ToDO / InProgress Kanban List Desktop of every employee



Access Status of each department process flow

Departments î My Project î	DRAFT COMPLETED	:	CHECK COMPLETED <	ISSUED TO CLIENT	<	CODE-2 C	LIENT	<	CODE-1 CLIENT	>	
 	ID:6 A-1 Ice Factory Process Design Basis <i>SHOPFLOOR .SHOPFLOOR</i> <i>-Patel Mehulkumar</i> Drill- ID:18 A-1 Ice Factory Unit Size Calculations <i>ACCOUNTS .ACCOUNTS</i> <i>-Dikesh</i> Drill- ID:7 A-1 Ice Factory Process Description and Treatment Philosophy <i>ACCOUNTS .ACCOUNTS</i> <i>-Dikesh</i> Drill- ID:17 A-1 Ice Factory Process Description	Ŷ	ID:13 A-1 Ice Factory Line Schedule SALES .SALES -Durgesh Sureshchandra Verma Dritt- ID:62 A-1 Ice Factory ACT System & SBR System SALES .SALES -Durgesh Sureshchandra Verma Dritt- ID:19 A-1 Ice Factory Equipment List PROCESS .PROCESS -Harish Rawal Dritt-	A-1 Ice Factory Panel GA & Wiring Drawings SALES .SALES -Durgesh Sureshchandra Verma Drill- ID:12 A-1 Ice Factory Process Control Narrative SALES .SALES -Durgesh Sureshchandra Verma Drill-							

Monitor Activity wise Delays, Costs and Users

<u>Departments</u>	🍧 My Project 🦷		MONITO	OR DELAYS AND ASSI	GN RIGHTS FOR EACH	ΑCTIVITY	
▶ 🏛 P&A Dept. Ø	EFFLUENT TREATMENT PLANT, BPCL, KOCHI		EFFLUENT TREATME	NT PLANT, BPCL, KOCHI- Proce	ess Description and Treatment Ph	ilosophy - REVISION NO: 3	
Accounts O	▼ ■ • • • • • • • • • • • • • • • • • •	STEPS	1	2	3	4	5
▶	► ► 6.Process Design	TASK	DRAFT COMPLETED	CHECK COMPLETED	ISSUED TO CLIENT	CODE-2 CLIENT COMMENT	CODE-1 CLIENT COMMEN
 m Projects O 	Basis	LOCATION	Office	Office	Office	Office	Office
 ▶ m Projects ♥ ▶ m Marketing Ø 	T.Process	UPDATE USER RIGHTS	POST11 -Harish Rawal 🗸	POST11 -Harish Rawal 🗸	POST11 -Harish Rawal 🗸	POST11 -Harish Rawal 🗸	POST11 -Harish Rawal
► marketing €	Description and Treatment	DOCUMENT	6342	6342	6342	6342	6342
	Philosophy	PROGRESS	50	60	70	90	100
	► ■ 8.Unit Size	LEADTIME	1 Days / 60 Mins.	1 Days / 60 Mins.	1 Days / 60 Mins.	1 Days / 60 Mins.	1 Days / 60 Mins.
▶ <u>m</u> Materials ② ▼ m Engineering ③	Calculations	Actual Mins.	0 Mins.	0 Mins.	0 Mins.	0 Mins.	0 Mins.
▶☆☆☆☆☆☆♪	 Sequipment List 	Actual Cost	\$Rs.0	\$Rs.0	\$Rs.0	\$Rs.0	\$Rs.0
		STATUS	Pending	Pending	Pending	Pending	Pending
BILLPASSING -Solanki	► ■ 10.Process	PLAN DATE	05/05/2020 15:13:50	06/05/2020 15:13:50	07/05/2020 15:13:50	08/05/2020 15:13:50	09/05/2020 15:13:50
Narendra	Equipment Data Sheets	ACTUAL DATE					
▶ ☆초양콜巤조람무원	► ■ 11.Piping &	DELAY					
POST4 -Dineshkumar	Instrumentation Diagrams				ND TIME: 07/04/2020 11:06:42		
Gohel	12.Process Control			REPORT RON DATE A	ND 110E. 01/04/2020 11:06:42		
	Narrative						
ENGINEERING	► ■ 13.Line Schedule						
ENGINEERING -Dineshkumar Gohel	 I3.Line Schedule I4.Process Flow 						
ENGINEERING -Dineshkumar Gohel ▶ ☆ 슈 양 르 曲 작 마 우	 ► ≤ 13.Line Schedule ► ≤ 14.Process Flow Diagram with Mass 						
ENGINEERING -Dineshkumar Gohel ▶ 중 쇼 양 르 ঞ 조 말 구 와 POST5 -Narendra Singh	 ► ≤ 13.Line Schedule ► ≤ 14.Process Flow Diagram with Mass Balance 						
ENGINEERING -Dineshkumar Gohel ▶ ☆ 쇼 양 클 曲 조 말 무 옷 POST5 -Narendra Singh ▶ ☆ 쇼 양 클 曲 조 말 무 옷	 ► ≤ 13.Line Schedule ► ≤ 14.Process Flow Diagram with Mass Balance ► ≤ 15.Process 						
ENGINEERING -Dineshkumar Gohel ► ☆ ☆ ☆ ≅ 曲 조 말 中 ♥ POST5 -Narendra Singh ► ☆ ☆ ざ ≅ 曲 조 말 中 ♥ PROCUREMENT -Narendra	 ► ≤ 13.Line Schedule ► ≤ 14.Process Flow Diagram with Mass Balance ► ≤ 15.Process Instrument Data Sheets 						
ENGINEERING -Dineshkumar Gohel ► ☆ ☆ ☆ ≅ ≅ ∰ 조 말 ♀ ♀ POST5 -Narendra Singh ► ☆ ☆ ざ ≅ ∰ 조 말 ♀ ♀ PROCUREMENT -Narendra Singh	 \$\lambda\$ 13.Line Schedule \$\lambda\$ 14.Process Flow Diagram with Mass Balance \$\lambda\$ 15.Process Instrument Data Sheets \$\lambda\$ 17.Process 						
ENGINEERING -Dineshkumar Gohel ► ☆☆ざ言曲 ▲ ■ ♀ POST5 -Narendra Singh ► ☆☆ざ言曲 ▲ ■ ♀ PROCUREMENT -Narendra Singh ► ☆☆ざ言曲 ▲ ■ ♀	 \$\left\$ 13.Line Schedule \$\left\$ 14.Process Flow Diagram with Mass Balance \$\left\$ 15.Process Instrument Data Sheets \$\left\$ 17.Process Description and Treatment 						
ENGINEERING -Dineshkumar Gohel > 중 쇼 양 클 햄 조 할 구 와 POST5 -Narendra Singh > 중 쇼 양 클 햄 조 할 구 와 PROCUREMENT -Narendra Singh > 중 쇼 양 클 햄 조 할 구 와 POST13 -Uday Gohil	 \$\le 13.Line Schedule \$\le 14.Process Flow Diagram with Mass Balance \$\le 15.Process Instrument Data Sheets \$\le 17.Process Description and Treatment Philosophy 						
ENGINEERING -Dineshkumar Gohel > 종흡 알 릴 프 말 우 POST5 -Narendra Singh > 종흡 알 릴 프 말 우 PROCUREMENT -Narendra Singh > 종흡 알 릴 ᆖ 프 우 POST13 -Uday Gohil > 종흡 알 릴 ᆖ 프 우	 ► ≤ 13.Line Schedule ► ≤ 14.Process Flow Diagram with Mass Balance ► ≤ 15.Process Instrument Data Sheets ▼ ≤ 17.Process Description and Treatment Philosophy ► <u>Rev No 1</u> € 	•					
ENGINEERING -Dineshkumar Gohel > 중 쇼 양 클 曲 조 말 무 오 POST5 -Narendra Singh > 중 쇼 양 클 曲 조 말 무 오 PROCUREMENT -Narendra Singh > 중 쇼 양 클 曲 조 말 무 오 POST13 -Uday Gohil > 중 쇼 양 클 曲 조 말 무 오 MECHANICAL -Uday Gohil	 ► ≤ 13.Line Schedule ► ≤ 14.Process Flow Diagram with Mass Balance ► ≤ 15.Process Instrument Data Sheets ▼ ≤ 17.Process Description and Treatment Philosophy ► <u>Rev No 1</u> € ► <u>Rev No 2</u> € 						
ENGINEERING -Dineshkumar Gohel > 삼초양필曲조합무와 POST5 -Narendra Singh > 삼초양필曲조합무와 PROCUREMENT -Narendra Singh > 삼초양필曲조합무와 POST13 -Uday Gohil > 삼초양필曲조합무와 MECHANICAL -Uday Gohil > 삼초양필曲조합무와	 ► ≤ 13.Line Schedule ► ≤ 14.Process Flow Diagram with Mass Balance ► ≤ 15.Process Instrument Data Sheets ▼ ≤ 17.Process Description and Treatment Philosophy ► Rev No 1 ♀ ► Rev No 2 ♀ ► Rev No 3 ♀ 						
ENGINEERING -Dineshkumar Gohel > 상 쇼 양 클 曲 조 말 무 오 POST5 -Narendra Singh > 상 쇼 양 클 曲 조 말 무 오 PROCUREMENT -Narendra Singh > 상 쇼 양 클 曲 조 말 무 오 POST13 -Uday Gohil > 상 쇼 양 클 曲 조 말 무 오 MECHANICAL -Uday Gohil > 상 쇼 양 클 曲 조 말 무 오 ELECTRICAL -Uday Gohil	 13.Line Schedule 14.Process Flow Diagram with Mass Balance 15.Process Instrument Data Sheets 17.Process Description and Treatment Philosophy <u>Rev No 1</u> <u>Rev No 2</u> <u>Rev No 3</u> 18.Unit Size 	T					
ENGINEERING -Dineshkumar Gohel > 삼초양필曲조합무와 POST5 -Narendra Singh > 삼초양필曲조합무와 PROCUREMENT -Narendra Singh > 삼초양필曲조합무와 POST13 -Uday Gohil > 삼초양필曲조합무와 MECHANICAL -Uday Gohil > 삼초양필曲조합무와	 ► ≤ 13.Line Schedule ► ≤ 14.Process Flow Diagram with Mass Balance ► ≤ 15.Process Instrument Data Sheets ▼ ≤ 17.Process Description and Treatment Philosophy ► Rev No 1 ♀ ► Rev No 2 ♀ ► Rev No 3 ♀ 						

Monitor Activity wise Progress Report

Departments 🏻 🔒	My Project				FI	DETA FLUENT				NG STA'		CIII						
▶ 🏛 P&A Dept. ⊘	EFFLUENT TREATMENT PLANT, BPCL, KOCHI					DRAF COMPLE	г	CHE	ECK		ED TO	CODE-2	CLIENT		I CLIENT MENT	% PR	OGRESS	
Accounts 🕑	► 🚍 🖹 🖸 🗮 Engineering (369)	LEVEI	TASK	QTYWT	GREVISION	50		6	0	7	0	9	90	1	00	07/04/202	0 07/04/2020	
Tender-Contract O	▼ Activities (23)					SCH. A	ACT.	SCH.	ACT.	SCH.	ACT.	SCH.	ACT.	SCH.	ACT.	SCH.	ACT.	
Projects O	Business	2	Issue of FOA		-		-		-	-	-	-	-	-	-	0	0	
▶ 🏛 Marketing Ø	Devlopment	2	ENGINEERING													0	0	
▶ 🏛 R&D 🖸	Commissioning Asst	3	DRAWINGS &		-				-	-	-	-	-	-	-	-	0	
	Design/Calculation	3	DOCUMENTS															
▶ <u>m</u> Materials ⊘	 ► Solution ► Solution ► Training 		(PROCESS)		-		-		-	-	-	-	-	-	-	0	0	
 ✓ <u>m</u> Engineering ② ▶ ※ 品 營 雪 前 ⊠ 旨 ♀ 	► Solution ► Solution ► Solution	4	BEP-1 MAIN OILY,															
BILLPASSING -Solanki	 Inspection 		CRWS & SPENT															
Narendra	 ✓ Ispection ✓ Iso-9001 		CAUSTIC		-		-		-	-	-	-	-	-	-	0	0	
	Manuals	r	TREATMENT	1 2														
POST4 -Dineshkumar	Geting	5	Process Design Basis		2	01/01/2020 31/							-		-		0	
Gohel	► ► No-Work				3	13/03/2020 24/0									-		0	
▶╓╓╗═╗┸┢	► ► ♦ ♦ ♦ ♦ ♦ ♦ ♦ ♦ ♦ ♦ ♦ ♦ ♦ ♦ ♦ ♦ ♦ ♦	5	Process Description and	1 2	1	17/01/2020 03/0											0	
ENGINEERING	Power Failure		Treatment Philosophy		2	30/04/2020 25/0	02/2020	01/05/2020	25/02/2020	02/05/2020	25/02/2020	03/05/2020	25/02/2020	04/05/2020	25/02/2020	0	0	
-Dineshkumar Gohel	Presentations	5	Unit Size Calculations	1 2	1	25/01/2020 03/0	01/2020 2	26/01/2020	03/01/2020	27/01/2020	03/01/2020	28/01/2020	03/01/2020	29/01/2020	03/01/2020	0	0	
▶ 券击營营前区∎早�	🕨 🖾 🔅 Project Planning &	5	Equipment List	12	1	02/02/2020 03/0	01/2020	03/02/2020	03/01/2020	04/02/2020	03/01/2020	05/02/2020	03/01/2020	08/02/2020	03/01/2020	0	0	
POST5 -Narendra Singh	Monitoring	5	Process Equipment Data	1 2	1	18/02/2020 03/0	01/2020 1	19/02/2020	03/01/2020	20/02/2020	03/01/2020	21/02/2020	03/01/2020	22/02/2020	03/01/2020	0	0	
▶☆击⋎⋶⋒⋜∎₽♥	🕨 🖾 🎲 Secereterial Work	E	Sheets Piping & Instrumentation	1 2														
PROCUREMENT -Narendra	🕨 🖾 Site Visit	5	Diagrams		1	26/02/2020 03/0	01/2020 2	27/02/2020	03/01/2020	28/02/2020	02/01/2020	29/02/2020	02/01/2020	01/03/2020	02/01/2020	0	0	
Singh	🕨 🖾 🎲 Specification/Data	5	Process Control Narrative	1 2	1	28/03/2020 25/	01/2020 2	27/03/2020	03/02/2020	28/03/2020	24/01/2020	29/03/2020	24/01/2020	30/03/2020	24/01/2020	0	0	
▶☆☆☆≅⇔⊠∎₽♥	Sheets	5	Line Schedule	1 2	1	10/02/2020 03/0	01/2020 1	11/02/2020	03/01/2020	12/02/2020	03/01/2020	13/02/2020	03/01/2020	14/02/2020	03/01/2020	0	0	
POST13 -Uday Gohil	🕨 🔄 🔅 Supplier/Vendor				2	05/04/2020 17/0	03/2020	06/04/2020	28/01/2020	07/04/2020	28/01/2020	08/04/2020	28/01/2020	09/04/2020	28/01/2020	0	0	
▶ 🖀 🚠 📽 🚍 🏛 🛥 🖺 🖵 🗣 MECHANICAL -Uday Gohil	Data 🕨 💭 Technical Writeup	5	Process Flow Diagram with Mass Balance	1 2	1	31/03/2020 25/0	01/2020 (01/04/2020	04/02/2020	02/04/2020	25/01/2020	03/04/2020	25/01/2020	04/04/2020	25/01/2020	0	0	
▶ 🖀 🚠 📽 弓 🏛 🗹 🖺 🖵 🥺 ELECTRICAL -Uday Gohil	 ► S ∴ Tender ► S ∴ Training Seminars 	5	Process Instrument Data Sheets	1 2	1	05/03/2020 03/0	01/2020	06/03/2020	21/01/2020	07/03/2020	03/01/2020	08/03/2020	03/01/2020	09/03/2020	03/01/2020	0	0	
▶ ★ 点 答 喜 曲 조 탑 모 ♀ POST15 - Krishna Parekh ▶ ★ 点 答 喜 曲 조 탑 모 ♀ ❤	 Training Seminars Typing 	4	BEP-2 1ST STAGE BIOLOGICAL TREATMENT UNIT		-		-		-	-	-	-	-	-	-	0	0	

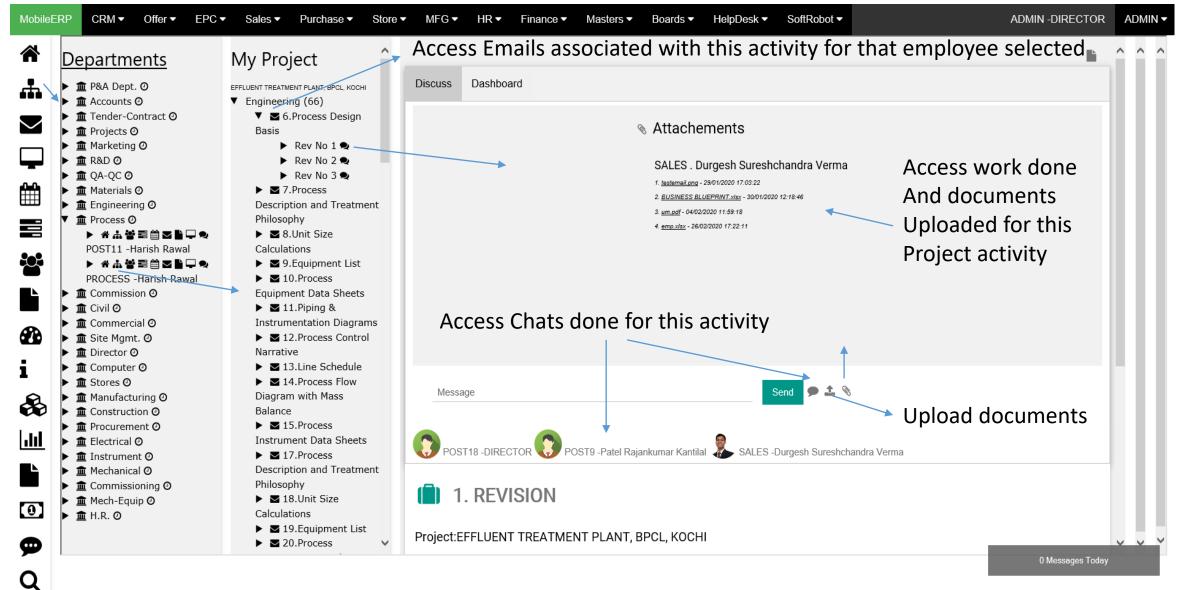
Monitor Projectwise / Departmentwise Profitability

P CRM ▼ Offer ▼ EPC		re▼ MFG▼ HR▼	Finance ▼ Mas			HelpDesk 🔻					ADMIN -DIRECTO
<u>Departments</u>	My Project				MARY OF BI FFLUENT TI				2N1		
		*				PROFITABILITY					
P&A Dept. O	EFFLUENT TREATMENT PLANT, BPCL, KOCHI		# TASK	ESTIMAT	E BUDGET	BBU	COST	PROFIT	BILLWTG	AMOUNT	
Accounts O	Engineering (369)		1 ISSUE OF MR		0.00 0.	00 0.0	0.0	0.0	0.00	0.00	
Tender-Contract Ø	► ■ • • • • • • • • • • • • • • • • • •		2 ISSUE RFQ		0.00	00 0.0	0.0	0.0	0.00	0.00	
Projects O	► ■ • • • ■ • • • • • • • • • • • • • •		3 BIDS RECEIVED		0.00 0.	00 0.0	0.0	0.0	0.00	0.00	
▶☆☆☆≅☆⊠≧♀♀	Construction (279)		4 BID EVALUATIO	N	0.00 0.	00 0.0	0.0	0.0	0.00	0.00	
PLANNING -Prajesh Mehta	► 📑 🖸 🛅 Commissioning (7)		5 ORDER PLACE	D 1,640,00	0.00 1,478,000	00 2,460,000.0	1,640,000.0	820,000.0	10.00	2,460,000.00	
▶ 🖀 🏯 📽 🚍 🏛 🕿 🖺 🖵 🗣 PROJECT -Durgesh	 Activities (14) 		6 VENDOR APPROVAL		0.00 0.	00 0.0	0.0	0.0	0.00	0.00	
Sureshchandra Verma			7 INSPECTION		0.00 0.	00 0.0	0.0	0.0	0.00	0.00	
▶ ※☆중雪前図┣�			8 DISPATCH	8,200,00	0.00 7,380,000	00 12,300,000.0	8,200,000.0	4,100,000.0	0 50.00	12,300,000.00	
SALES -Durgesh Sureshchandra Verma			9 MATERIAL INWARD	3,280,00	2,952,000	4,920,000.0	3,280,000.0	0 1,640,000.0	20.00	4,920,000.00	
▲ Marketing ②			10 ERECTION	1,640,00	0.00 1,476,000	00 2,460,000.0	1,640,000.0	820,000.0	0 10.00	2,460,000.00	
▶ 1 R&D 0			11 COMMISSIONIN	IG 820,00	0.00 738,000.	00 1,230,000.0	820,000.0	410,000.0	0 5.00	1,230,000.00	
• m QA-QC O			12 WORKING	820,00					_		
► ▲ Materials O				16,400,000	.00 14,760,000.0	24,600,000.0	0 16,400,000.0	0 8,200,000.0	0 100.00	24,600,000.00	
• $\hat{\mathbf{m}}$ Engineering \boldsymbol{O}							,	,			
► m Process O						PROFITABILIT					
► â Commission ②			# TASK	ESTIMATE	BUDGET	BBU	COST	PROFIT	BILLWTG	AMOUNT	
► 🟛 Civil Ø			1 DRAFT COMPLETED	0.00	0.00	0.00	0.00	0.00	0.00	0.00	
 ▲ Commercial ② ▲ Site Mgmt. ③ 			2 CHECK COMPLETED	0.00	0.00	0.00	0.00	0.00	0.00	0.00	
 ▲ Director ② ▲ Computer ③ 			3 ISSUED TO CLIENT	0.00	0.00	0.00	0.00	0.00	0.00	0.00	
 ▶ factorial Stores Ø ▶ factorial Manufacturing Ø 			4 CODE-2 CLIENT	44,280,000.00	39,852,000.00	66,420,000.00	44,280,000.00	22,140,000.00	80.00	68,420,000.00	
 ▲ Construction ② ▲ Procurement ③ 			COMMENT								
► A A Y = A V = POST6 -Kalgude Vijay			5 CODE-1 CLIENT COMMENT	29,520,000.00	26,568,000.00	44,280,000.00	29,520,000.00	14,760,000.00	40.00	44,280,000.00	
▶ 🖀 🚠 📽 🖴 🎬 🖾 🗎 🖵 🗣 MANUFACTURING			7	3,800,000.00	66,420,000.00 1	10,700,000.007	73,800,000.00	36,900,000.00	100.00	110,700,000.00	
											0 Messages Toda

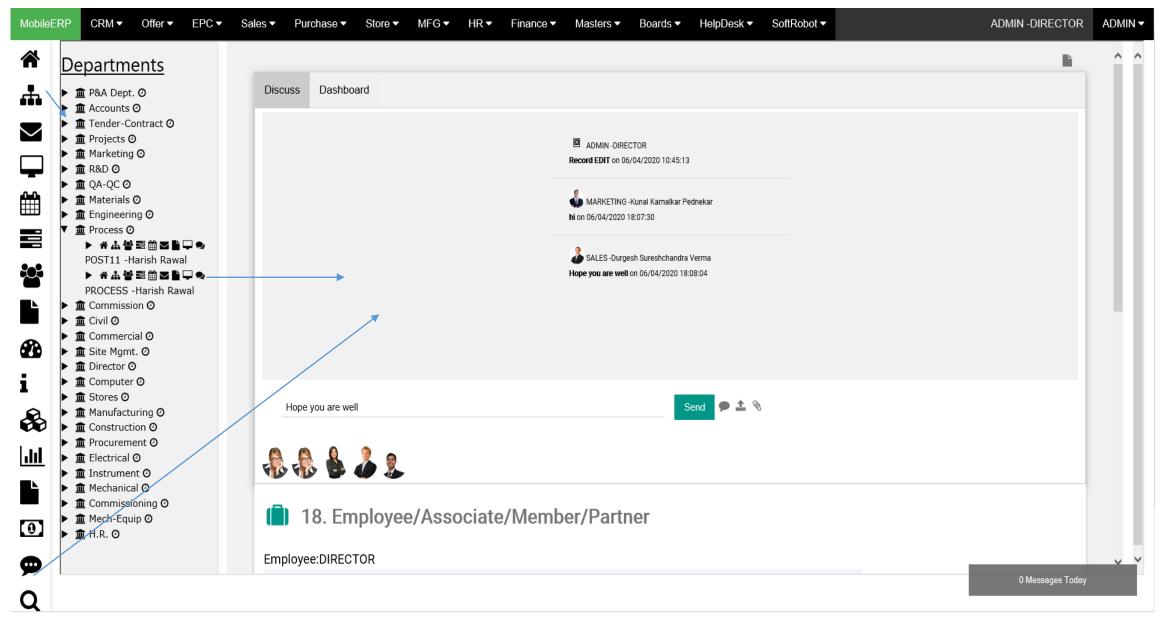
Monitor Deliverable Activity wise Profitability

<u>Departments</u>	My Project 🏠						EFFLUENT	TREA	ATME	NT PLAN	OF PROCU I, BPCL, K						
	EFFLUENT TREATMENT PLANT, BPCL, KOCHI ▶ 🛢 🖿 🛈 🗮 Engineering (369)	TASK	ESTIMATE	BUDGET	BBU	COST	PROFIT	ISSUE OF MR	ISSUE RFQ	BIDS RECEIVED	bid Evaluatio		VENDOR APPROVAL	INSPECTION	DISPATCH	MATERIAL INWARD	ERECTION
▶ 🏛 Tender-Contract Ø	🗸 🚍 🖿 💽 🧱 Procurement (82)							0%	0%	0%	0%	10%	0%	0%	50%	20%	10%
💼 Projects 🖸	🕨 🖬 407.Belt Oil	ORDERING					100000								_		
▶☆☆☆⊇☆⊠≧♀♀	Skimmers	PACKAGE /					100000	'									<u> </u>
PLANNING -Prajesh Mehta	408.Saturation	PROCESS					100000								-		
▶☆☆⋎₽₩₩₽₽₽	Vessel Packing – Pall	Belt Oil Skimmers	200000	180000	300000	200000	100000		0	n 0		0 30000			15000	0 60000	30000
PROJECT -Durgesh	Rings	Saturation Vessel Packing -	200000	180000	300000	200000	100000										
Sureshchandra Verma	► ■ 409.Bio-Sludge GB	Pall Rings						0	0	0 0		0 30000	0) C	15000	0 60000	30000
▶☆☆☆⊒≝⊠∎₽₽≈	Thickener	Bio-Sludge GB Thickener	200000	180000	300000	200000	100000	C	0 0	0 0		0 30000	C) (15000	0 60000	30000
SALES -Durgesh	410.Chemicals	Chemicals	200000	180000	300000	200000	100000	C	0	0 0		0 30000	0	0	15000	0 60000	30000
Sureshchandra Verma	411.Submersible	Submersible Mixer	200000		300000			0	0	0 0		0 30000	C	0	15000	0 60000	30000
Marketing 🕗	Mixer	Air Diffuser for ACT Bio	200000	180000	300000	200000	100000	0	0	o o		0 30000	c) c	15000	0 60000	30000
▶ <u>m</u> R&D ⊘	► ■ 412.Air Diffuser for	Reactor & Auto Starter Basin Air Diffuser for SBR Basin	200000	180000	300000	200000	100000										
n the test of tes	ACT Bio Reactor & Auto	and Selector Zone	200000	100000	500000	200000	100000	0	o	0 0		0 30000	C	0 0	15000	0 60000	30000
Materials O	Starter Basin	Media for DMF and ACF	200000	180000	300000	200000	100000	0	0	0 0		0 30000) (15000	0 60000	30000
Engineering O	► ■ 413.Air Diffuser for	Media for VOC Adsorber	200000	180000	300000	200000	100000	0	0	0 0		0 30000	() C	15000	0 60000	30000
 	SBR Basin and Selector Zone	Ventilation and Pressurization Package	200000	180000	300000	200000	100000	c	o	0 0		0 30000	C) c	15000	0 60000	30000
🕨 🏛 Civil 🛛	414.Media for DMF	AC System	200000	180000	300000	200000	100000	C	0	0 0		0 30000	C) c	15000	0 60000	30000
🕨 🏛 Commercial 🥝	and ACF	MECHANICAL					100000								-		
 ▲ Site Mgmt. ② ▲ Director ③ 	 ¥ 415.Media for VOC Adsorber 	Hydrogen Peroxide (H2O2) Storage Tank	200000	180000	300000	200000	100000	c	0	0 0		0 30000	c) c	15000	0 60000	30000
► 🏛 Computer 🕑	¥ 416.Ventilation and	Oxidation Column	200000	180000	300000	200000	100000	C	0 0	0 0		0 30000	C) C	15000	0 60000	30000
f ft Stores O	Pressurization Package	Saturation Vessel	200000	180000	300000	200000	100000	0	0 0	0 0		0 30000	C) (15000	0 60000	30000
▲ Manufacturing Ø	 ¥ 417.AC System 	Dual Media Filter	200000	180000	300000	200000	100000	c	0	0 0		0 30000	C) (15000	0 60000	30000
▲ Construction ②	🕨 🛛 419.Hydrogen	Activated Carbon Filter	200000		300000			0	0	0 0		0 30000	(0 0	15000	0 60000	30000
/	Peroxide (H2O2) Storage	Caustic Solution Tank (20%)			300000			0	0	0 0		0 30000	() C	15000	0 60000	30000
▶☆초향弓씚조람무엇	Tank	DOPE Solution Dosing Tanks (0.15%)	200000	180000	300000	200000	100000	0	0	o o		0 30000	c) c	15000	0 60000	30000
POST6 -Kalgude Vijay	420.Oxidation	DWPE (Oily) Solution Dosing		180000			100000									+	

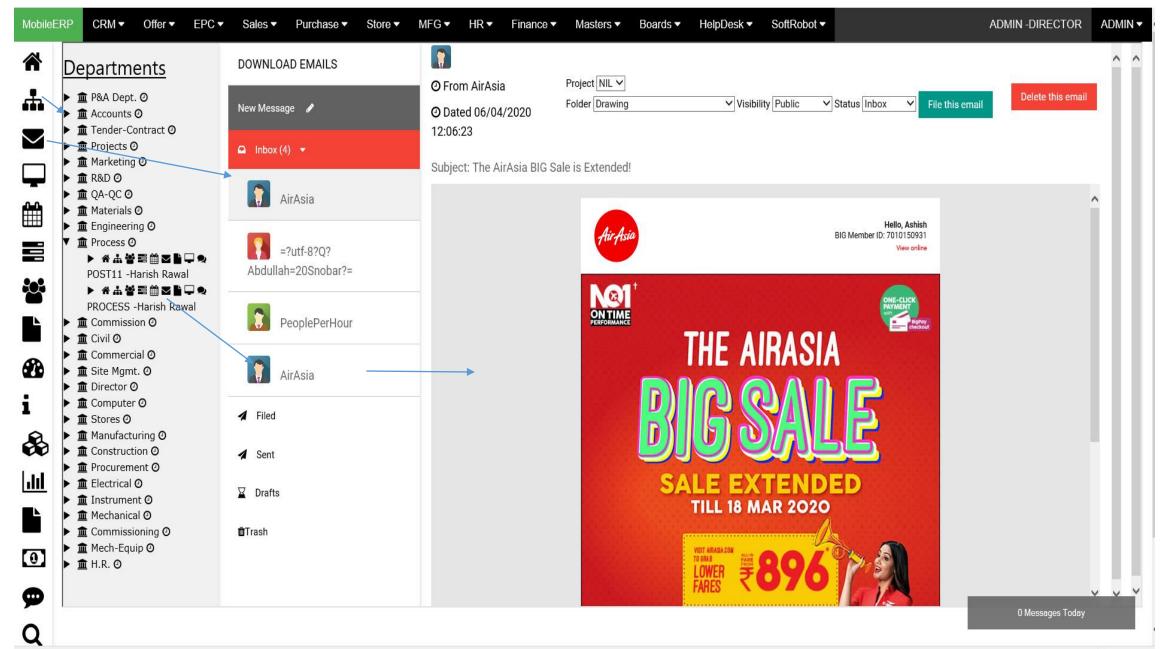
Access work done by employee and uploaded for each Project Activity having Multiple Revisions



Access chats of all employees for all projects



Directors can access every employee emails



Access every employees Task work / Attendance / Leave, Delays etc.

🟛 P&A Dept. 🥑	ID	PREVID	PROCESS	MY TASK	LOCATION	PLAN DAYS	PLAN HRS	PLAN START	PLAN END	ACTUAL START	ACTUAL END	ACTUAL HRS	STATUS	1	2 3	3 4	56) 7
፹ Accounts ❷ ፹ Tender-Contract ❷	Haris	sh Rawal A	ttendance 🗲		Emplo	vee								FD	FD	FD FD	S F	D F
血 Projects ② 血 Marketing ③ 血 R&D ③ 血 QA-QC ②	755	0	Drawing	DRAFT COMPLETED	Office	1	1	06/04/2020 11:53:13	07/04/2020 11:53:13	06/04/2020 11:53:14	06/04/2020 11:58:39	0	Done					
血 Materials ② 血 Engineering ③ 血 Process ③ ▶ 希品答喜曲 ☑ 皆□ 및	756	755	Drawing	CHECK COMPLETED	Office	1	1	07/04/2020 11:53:13	08/04/2020 11:53:13	-	-	0	Todo/Pending					
POST11 -Harish Rawal ▶ 🖀 👍 🗃 🗮 🏛 🗳 📮 🗣 PROCESS -Harish Rawal	757	756	Drawing	ISSUED TO CLIENT	Office	1	1	08/04/2020 11:53:13	09/04/2020 11:53:13	-	-	0	Todo/Pending					
血 Commission ② 血 Civil ② 血 Commercial ② 血 Site Mgmt. ②	758	757	Drawing	CODE-2 CLIENT COMMENT	Office	1	1	09/04/2020 11:53:13	10/04/2020 11:53:13	-	-	0	Todo/Pending					
 m Director ♥ m Computer ♥ m Stores ♥ m Manufacturing ♥ m Construction ♥ m Procurement ♥ m Electrical ♥ m Instrument ♥ m Mechanical ♥ m Mech-Equip ♥ m H.R. ♥ 	-			Sk shee				CE / LE /Green=Actua		De	lays an	d Sta	tus	(Gar	ntt (Cha	rt

Access Pending Work, Attendance, Leave, Alerts, Birthdays etc. info on Companywide Calendar

<u>epartments</u>	today			April 202	20	[month week day	
m P&A Dept. O				/ ipin 202	_0			
■ Accounts O	Sun	Mon	Tue	Wed	Thu	Fri	Sat	
 血 Tender-Contract ④ 血 Projects ④ 		29	30 3		1	2	3	4
m Projects ♥ m Marketing ♥				(FULL DAY)	(FULL DAY)	(FULL DAY)	(FULL DAY)	
m R&D ⊘				All Day Event	•			
m Materials 0		5			8	9		1
■ Engineering Ø	(SUNDAY)	(FULL DAY)	12a TODO(CHECK COMPLETED)	(FULL DAY)	(FULL DAY)	(FULL DAY)	(FULL DAY)	
m Process O			(FULL DAY)					
▶☆☆☆☆☆☆☆		10			-			
POST11 -Harish Rawal			13 1			16		8
▶ ☆ 뉴 살 클 ⊇ 🖹 🖵 🦻	(SUNDAY)	(FULL DAY)	(FULL DAY)	(FULL DAY)	(FULL DAY)	(FULL DAY)	(FULL DAY)	
PROCESS -Harish Rawal								
f Commission 🕐								_
m Civil ⊘	(01)10 (10)		20 2			23		5
Commercial Ø	(SUNDAY)	(FULL DAY)	(FULL DAY)	(FULL DAY)	(FULL DAY)	(FULL DAY)	(FULL DAY)	
■ Site Mgmt. O								
Director O								
血 Computer ② 血 Stores Ø	(SUNDAY)	26 (FULL DAY)	27 2 (FULL DAY)	8 2 (FULL DAY)	(FULL DAY)	30	1	2
m Stores ♥ m Manufacturing ♥	(SONDAT)	(FOLL DAT)	(FOLL DAT)	(FOLL DAT)	(FOLL DAT)			
m Construction ⊘								
Procurement Ø		3	4	5	6	7	8	9
■ Electrical ②		0	-			1	0	9
m Instrument ∅								
🟛 Mechanical 🖸								
🟛 Commissioning 🖸								
🏛 Mech-Equip 🖸								
1 H.R. ⊘								

Access all reports which is accessible to any employee

MobileEl	RP CRM ▼ Offer ▼ EPC ▼	Sales ▼ Purchase ▼ Store ▼ N	MFG 🔻	HR▼ Financ	ice 🕶 Maste	ers ▼ Boar	ards ▼ Help	lpDesk ▼	Sof	oftRobot ▼		ADMIN	N -DIRECTOF	R ADI	MIN
	<u>Departments</u>	ACCOUNTS		BALANCE Sheet	BUDGETED	18-19	17-18	DIFF		Profit and Loss Statement	BUDGETED	18-19	17-18	DIFF 🔨	^
	▶ 🏛 P&A Dept. 🕐	Accounts Management		LIABILITIES						INCOME					
	▼ 🏛 Accounts O ▶ 🐔 🕁 🗃 🚍 🏛 🕿 🖳 🗣 ACCOUNTS -Dikesh	Voucher Management Invoice Management		Shareholder's Funds						Revenue from operations	1500000	1213000	566000	6470	
	▶ 券୷╈═╧⊠₽₽₽	Sales Invoice / CR Note Purchase Invoice / DR Note	а	Shares Capital	1200000	1000000	1000000	0		Other Incomes	50000	39436	48551	-91	
▰┙	PIPING -Dikesh ▶ # 🛦 Y 홈 🏛 🖬 🖬 🖵 🗣	Print/Audit Sales Invoice / CRN Print/Audit Purchases / DRN	b	Reserve and	1300000	1301144	1182316	118828		Sales Deduction	0	0	0.00		
	► ★ ₩ ₩ ₩ ₩ ₩ ₩ ₩ ₩ INSTRUMENTATION -Dikesh	<u>Print/Audit Purchases / DRN</u> <u>Rejected Sales Invoice / CRN</u> Rejected Purchases / DRN		Surplus					h	CLOSING STOCK	0	-			
#	► 🏛 Tender-Contract 🛛	<u>Rejected Purchases / DKN</u>		TOTAL	2500000	2301144	2182316	118828	U						
	 ▶ m Projects ② ▶ m Marketing ③ 	🕖 GST Management		CAPITAL						TOTAL REVENUE	1550000	1252436	614551	6378	
	 ▶ marketing ☺ ▶ marketing ☺ 	Anx of Supplies (GST ANX-1) Anx of Supplies to consumers (P2C)		Non-Current						EXPENSE					
62	► 🟛 QA-QC 🕑	<u>3A- Supplies to consumers (B2C)</u> <u>3B- Supplies to business (B2B)</u> 20(2D) Supplies to supplies to formation (EVD)		Liabilities						Cost of Goods Sold	0	0	0		
	 ▶ m Materials O ▶ m Engineering O 	<u>3C/3D- Supplies to exports (EXP)</u> <u>3E/3F- Supplies to SEZ (SEZ)</u> <u>3C- Decemped exports (DE)</u>		Long-Term borrowings	80000	76917	76917	0		Selling and	0	0	0		
	 ▶ m Process ② 	<u>3G- Deemed exports (DE)</u> <u>4- Supplies via e-commerce</u>		5	10000	17060	17060	12060		Marketing					
0	Commission O	<u>3H- Misc/No Bill Purchasee (RCM)</u> <u>3I- Import of services (IMPS)</u>		Deferred Tax Liabilities	16000	17962	1/962	-13060		Expences					
8	 ▶ m Civil ② ▶ m Commercial ③ 	 <u>3J- Import of goods (IMPG)</u> <u>3K- Import from SEZ (IMPG SEZ)</u> 		TOTAL NCL	96000	94879	04970	12060		General and Administration	0	0	0		
	 ▶ m Commercial ② ▶ m Site Mgmt. ② 	<u>3L- Purchase via GST BillS</u> 3B. Amendment regular (B2BA)			90000	94079	94679	-13060		Expenses					
1	▶ 🏛 Director ⊘	 3B. Amendment (others) (B2BAO) 3E/3F. Amendment- SEZ (SEZA) 		Current Liabilities						Employee	500000	417737	62888	3548	
	► 🟛 Computer 🖸	• 3E/3G. Amendment- exports (DEA)			60000	0				Expenses				00.1	
	 ▶ m Stores ② ▶ m Manufacturing ② 	🖻 Party Management		Short-Term borrowings	60000	0	57809	-57809		Other Expnses	600000	567325	538960	283	
11	►	🗟 Bank Management		Other Current	950000	933425	926016	7409		Opening Stock	0	0	0		
	Procurement 0	1 Credit Management	_	Liabilities	90000	900420	920010	7403							
	 ▶ m Electrical ② ▶ m Instrument ③ 	Audit Management	с	Short Term	300000	290286	225838	64448		TOTAL EXPENSES	1100000		6001848		
~	 ▶ <u>m</u> Mechanical O 	Typewise Vouchers		Provisions						PBITDA	300000	267374	12703	2546	
0	Commissioning O	Daybook Reports		TOTAL CL	1310000	1223711	1209663	14048	3	B DEPRECIATION					
	▶ <u>m</u> Mech-Equip O ▶ <u>m</u> H.R. O			(TCL)						Financial Costs	5000	4056	20404	-163 🗸	
										C			0 Messages Toda		

Access Document Specific Folders and Discuss via chat

DISCUSS	STANDARD	ANALYTICS	REPORTS	
<u>Pending:</u> 0	<u>Daybook or Checklist</u>	<u>Trends KPI</u>	SALES INVOICE PRINTING	
Issued: 42	Partywise Statements	<u>Pivot Chart</u>	Under Packing	
Onhold: 0	<u>Typewise Registers</u>	Kanban Status	Pending Invoice	
Cancelled: 0	Itemwise Registers	Field Analysis	SRNO Tracking of Shipped products	
My Docs:1	Amoutwise Registers	Export To Excel		

EPC▼ Sal	es ▼ Purchase ▼ Sto	ore ▼ MFG ▼	HR▼ Finance▼	Masters ▼ Boards ▼ HelpDesk ▼ SoftRobot ▼		ADMIN -DIRECTOR ADMIN ▼	Home / Folder				
DeliveryPlan	SOAppr>MFGORDER	OAPrint	ContractReview	Dashboard Scoreboard Drilldown KRA	Funnel SO>>SI>>SV						Dashboard Reports Invite
							🚺 📄 SALES INVO	ICE			
				0							Top 5 Customers
Invoiceid	Invoiceno	Invoicedate	Туре	Customername	Ship To	Transport			40.AALID	HRA TECHTEX PVT.	29.2% ABB 11 (45.8%)
42	PLGJ3GP19-20C5	12/12/2019	CREDIT NOTE	ABG Shipyard Ltd.	Akashraj Buildcon Pvt. Ltd.	TRANSPORTER			LTD.		45
41	PLGJ3EP19-20C4	12/12/2019	CREDIT NOTE	ABC Bearings Ltd	Akashraj Buildcon Pvt. Ltd.	TRANSPORTER	39.AAKAR SYNTHETICS	38.ABG SHIPYARD LTD.	37.ABC BI	BEARINGS LTD	8387 839%
40	PLG I3CP10 20C3	12/12/2010		Aalidhra Tochtov Put 1 td	Akashrai Buildoon Pvt. Ltd	TRANSPORTER		PVT. 💈 35.AAKAR SYNTHETICS			
					,			1 of 5			
39	PLGJ3BP19-20C2	12/12/2019	CREDIT NOTE	Aakar Synthetics	Akashraj Buildcon Pvt. Ltd.	TRANSPORTER	TICVIOUS		NOXI NOSCI		
38	PLGJ3GP19-20D5	12/12/2019	DEBIT NOTE	ABG Shipyard Ltd.	Akashraj Buildcon Pvt. Ltd.	TRANSPORTER	Search Data				Today: 200000
37	PLGJ3EP19-20D4	12/12/2019	DEBIT NOTE	ABC Bearings Ltd	Akashraj Buildcon Pvt. Ltd.	TRANSPORTER	or Sort M	None ♀ or Goto page no: 1 ♀ on field: INVOICE	D Search		This Month:4000000 This Year 80000000:
36	PLGJ3CP19-20D3	12/12/2019	DEBIT NOTE	Aalidhra Techtex Pvt. Ltd.	Akashraj Buildcon Pvt. Ltd.	TRANSPORTER	· · · · ·		_		
35	PLGJ3BP19-20D2	12/12/2019	DEBIT NOTE	Aakar Synthetics	Akashraj Buildcon Pvt. Ltd.	TRANSPORTER	Discuss	Dashboard		Discuss	Dashboard
34	PLGJ4EP19-20I32	12/12/2019	INVOICE	ACME Engineering & Febricators Pvt. Ltd.	Akashraj Buildcon Pvt. Ltd.	TRANSPORTER					
33	PLGJ3GP19-20131	12/12/2019	INVOICE	ABG Shipyard Ltd.	Akashraj Buildcon Pvt. Ltd.	TRANSPORTER	This Docu	ment Drilldown			
32	PLGJ3EP19-20I30	12/12/2019	INVOICE	ABC Bearings Ltd	Akashraj Buildcon Pvt. Ltd.	TRANSPORTER	Sales Order-F	Print		🧄 SAL	ES -Durgesh Sureshchandra Verma
21	PLC 13CP10 20120	12/12/2010	INVOICE	-	Akashrai Buildoon Dut Ltd						DD on 11/11/2019 11:10:39
					,		 Sales Invoi 	ice			DIT on 11/11/2019 11:12:34
30	PLGJ3BP19-20128	12/12/2019	INVOICE	Aakar Synthetics	Akashraj Buildcon Pvt. Ltd.	TRANSPORTER					ETADD on 11/11/2019 11:13:55
29	PLGJ3AP19-20127	12/12/2019	INVOICE	A-1 Ice Factory	Akashraj Buildcon Pvt. Ltd.	TRANSPORTER					DIT on 11/11/2019 11:14:08
28	PLGJ3BP19-20I26	12/12/2019	INVOICE	A-1 Ice Factory	Akashraj Buildcon Pvt. Ltd.	0 Messages Today RTER				Record A	PPROVE on 14/11/2019 10:36:30
									er/ D'III		
								0		🖾 ADI	MIN -DIRECTOR
	DeliveryPlan Invoiceid 42 41 40 39 38 37 36 35 34 33 32 31 30 29	DeliveryPlan SOAppr>MFGORDER Invoiceid Invoiceno 42 PLGJ3GP19-20C5 41 PLGJ3GP19-20C3 30 PLGJ3GP19-20C3 38 PLGJ3GP19-20C3 37 PLGJ3GP19-20D3 36 PLGJ3GP19-20D3 35 PLGJ3GP19-20D3 34 PLGJ3GP19-20131 32 PLGJ3GP19-20131 32 PLGJ3GP19-20131 31 PLGJ3GP19-20131 32 PLGJ3GP19-20131 33 PLGJ3GP19-20132 34 PLGJ3GP19-20131 32 PLGJ3GP19-20131 34 PLGJ3GP19-20131 32 PLGJ3GP19-20132 34 PLGJ3GP19-20131 32 PLGJ3GP19-20132 34 PLGJ3GP19-20132 35 PLGJ3GP19-20132	DeliveryPlan SOAppr>MFGORDER OAPrint Invoiceid Invoiceno Invoicedate 42 PLGJ3GP19-20C5 12/12/2019 41 PLGJ3GP19-20C3 12/12/2019 40 PLGJ3GP19-20C3 12/12/2019 39 PLGJ3GP19-20C3 12/12/2019 38 PLGJ3GP19-20C3 12/12/2019 37 PLGJ3GP19-20D4 12/12/2019 36 PLGJ3GP19-20D4 12/12/2019 36 PLGJ3GP19-20D3 12/12/2019 37 PLGJ3GP19-2012 12/12/2019 36 PLGJ3GP19-2013 12/12/2019 37 PLGJ3GP19-2013 12/12/2019 34 PLGJ3GP19-2013 12/12/2019 32 PLGJ3GP19-2013 12/12/2019 31 PLGJ3GP19-20130 12/12/2019 30 PLGJ3BP19-20128 12/12/2019 31 PLGJ3GP19-20128 12/12/2019 32 PLGJ3BP19-20128 12/12/2019 32 PLGJ3GP19-20128 12/12/2019 34 PLGJ3GP	DeliveryPlan SOAppr>MFGORDER OAPrint ContractReview SALES I 42 Document Invoiceid Invoiceno Invoicedate Type 42 42 PLGJ3GP19-20C5 12/12/2019 CREDIT NOTE 41 PLGJ3GP19-20C3 12/12/2019 CREDIT NOTE 40 PLGJ3GP19-20C3 12/12/2019 CREDIT NOTE 39 PLGJ3GP19-20C3 12/12/2019 CREDIT NOTE 38 PLGJ3GP19-20D5 12/12/2019 DEBIT NOTE 37 PLGJ3GP19-20D5 12/12/2019 DEBIT NOTE 36 PLGJ3GP19-20D3 12/12/2019 DEBIT NOTE 37 PLGJ3GP19-2012 12/12/2019 DEBIT NOTE 36 PLGJ3GP19-2012 12/12/2019 DEBIT NOTE 33 PLGJ3GP19-2012 12/12/2019 INVOICE 33 PLGJ3GP19-20130 12/12/2019 INVOICE 31 PLGJ3GP19-20120 12/12/2019 INVOICE 30 PLGJ3BP19-20128 12/12/2019 INVOICE 31 PLGJ3BP19-20128 12/1	SALES INUCE Folder 42 Documents found - Page 1 of 3	DeliveryPlanSOAppr>MFGORDEROAPrintContractReviewDashboardScoreboardDrilldownKRAFunnelSO>>SI>>SVSALES INUCCE Poider 42 Documents found - Page of 3SALES INUCCE Poider 42 Documents found - Page of 3Ship To42PLGJ3GP19-20C512/12/2019CREDIT NOTEABG Shipyard LldAkashraj Buildcon Pvt. Lld.41PLGJ3GP19-20C312/12/2019CREDIT NOTEABG Bearings LldAkashraj Buildcon Pvt. Lld.40PLGJ3GP19-20C312/12/2019CREDIT NOTEAakar SyntheticsAkashraj Buildcon Pvt. Lld.38PLGJ3BP19-20C212/12/2019CREDIT NOTEABG Shipyard Lld.Akashraj Buildcon Pvt. Lld.38PLGJ3GP19-20D312/12/2019DEBIT NOTEABG Shipyard Lld.Akashraj Buildcon Pvt. Lld.36PLGJ3GP19-20D312/12/2019DEBIT NOTEABG Shipyard Lld.Akashraj Buildcon Pvt. Lld.36PLGJ3GP19-20D312/12/2019DEBIT NOTEABG Shipyard Lld.Akashraj Buildcon Pvt. Lld.37PLGJ3GP19-20D312/12/2019DEBIT NOTEAAkar SyntheticsAkashraj Buildcon Pvt. Lld.38PLGJ3GP19-20D312/12/2019DEBIT NOTEABG Bearings LldAkashraj Buildcon Pvt. Lld.36PLGJ3GP19-20D312/12/2019DEBIT NOTEAAkar SyntheticsAkashraj Buildcon Pvt. Lld.37PLGJ3GP19-20D312/12/2019DEBIT NOTEAAkar SyntheticsAkashraj Buildcon Pvt. Lld.38PLGJ3GP19-20D312/12/2019DEBIT NO	DeliveryPlan SOAppr>MFGORDER OAPrint ContractReview Deshoard Soreband Drildown NRA Funnel SO-SI>>SV SALES HUVEER Folder La Documents Journal - Pager for 3 Involcent Involcent Involcent Transport Transport 42 PLGJ3GP19-20C3 12/12/2019 GREDIT NOTE ABG Shipyerd Lld. Adashraj Buildoon PV. Lld. TRANSPORTER 43 PLGJ3GP19-20C3 12/12/2019 GREDIT NOTE ABG Shipyerd Lld. Adashraj Buildoon PV. Lld. TRANSPORTER 44 PLGJ3GP19-20C3 12/12/2019 GREDIT NOTE ABG Shipyerd Tu' Adashraj Buildoon PV. Lld. TRANSPORTER 45 PLGJ3GP19-20C3 12/12/2019 GREDIT NOTE ABG Shipyerd Tu' Adashraj Buildoon PV. Lld. TRANSPORTER 46 PLGJ3GP19-20C3 12/12/2019 DEBIT NOTE ABG Shipyerd Tu' Adashraj Buildoon PV. Lld. TRANSPORTER 47 PLGJ3GP19-20C3 12/12/2019 DEBIT NOTE ABG Shipyerd Tu' Adashraj Buildoon PV. Lld. TRANSPORTER 48 PLGJ3GP19-20C3 12/12/2019	Delwwyffen SOAppre/NEGORDE OAPint Contradterww Dabbard Drokowd NRA Furnel SO->SI>-SV SALES INVOICE Folder 3.LES INVOICE Folder Baltoard Sordebard Na Na SO->SI>-SV Monoleid Involceid Involceid Type Customername Ship To Transport 1/2 PLGJSEP19-2005 1/2/22019 CREDIT NOTE ABG Shipyaid Lid Adashrig Buldoon Pic Lid TRANSPORTER 1/2 PLGJSEP19-2004 1/2/22019 CREDIT NOTE ABG Shipyaid Lid Adashrig Buldoon Pic Lid TRANSPORTER 1/2 PLGJSEP19-2004 1/2/22019 CREDIT NOTE ABG Shipyaid Lid Adashrig Buldoon Pic Lid TRANSPORTER 3/3 PLGJSEP19-2004 1/2/22019 DEBIT NOTE ABG Shipyaid Lid Adashrig Buldoon Pic Lid TRANSPORTER 3/4 PLGJSEP19-2004 1/2/22019 DEBIT NOTE ABG Shipyaid Lid Adashrig Buldoon Pic Lid TRANSPORTER 3/4 PLGJSEP19-2002 1/2/22019 DEBIT NOTE ABd Shipyaid Lid Adashrig Buldoon Pic Lid TRANSPORTER 3/4 PLGJSEP19-2002 1/2/22019	Dalwayella ContactRivew Dubtest ContactRivew Dubtest ContactRivew Dubtest Real Sourcest Submitted Falls Sourcest Sourcest <th< td=""><td>Delevery Period Subgravie/Good/Edit Outlow Real Delevery Period Subgravie/Good/Edit <t< td=""><td>Determine Sydger-MECKERE Output Database Database</td></t<></td></th<>	Delevery Period Subgravie/Good/Edit Outlow Real Delevery Period Subgravie/Good/Edit Subgravie/Good/Edit <t< td=""><td>Determine Sydger-MECKERE Output Database Database</td></t<>	Determine Sydger-MECKERE Output Database Database

► Purchase Order

HH on 07/04/2020 12:08:59

Access Document Specific Standard Reports

STANDARD

Daybook or Checklist

Partywise Statements

Typewise Registers

Itemwise Registers

Amoutwise Registers

DISCU	ISS
Pending: 0	
Issued: 42	
<u>Onhold:</u> 0	
Cancelled:	0
My Docs:1	

ANALYTICS	REPORT
<u>Trends KPI</u>	SALES INVOIC
<u>Pivot Chart</u>	Under Packing
Kanban Status	Pending Invoi
Field Analysis	SRNO Trackin
Export To Excel	

REPORTSSALES INVOICE PRINTINGUnder PackingPending InvoiceSRNO Tracking of Shipped products

			PARAMOUNT LIMITED - GUJAR/	λT	
			INVOICE DAYBOOK for date 12/12/20/	9	
#	ID	DOCNO	PARTY	DOCTYPE	AMOUNT
1	28	PLGJ3BP19-20126	A-1 loe Factory	INVOICE	973.00
2	29	PLGJ3AP19-20127	A-1 loe Factory	INVOICE	232.00
3	30	PLGJ3BP19-20128	Askar Synthetics	INVOICE	232.00
4	31	PLGJ3CP19-20129	Aslidhra Techtex Pvt. Ltd.	INVOICE	232.00
5	32	PLGJ3EP19-20130	ABC Bearings Ltd	INVOICE	232.00
6	33	PLGJ3GP19-20131	ABG Shipyard Ltd.	INVOICE	232.00
7	34	PLGJ4EP19-20132	ACME Engineering & Febricators Pvt. Ltd.	INVOICE	232.00
8	35	PLGJ3BP19-20D2	Askar Synthetics	DEBIT NOTE	232.00
9	38	PLGJ3CP19-20D3	Aalidhra Techtex Pvt. Ltd.	DEBIT NOTE	232.00
10	37	PLGJ3EP19-20D4	ABC Bearings Ltd	DEBIT NOTE	232.00
11	38	PLGJ3GP19-20D5	ABG Shipyard Ltd.	DEBIT NOTE	232.00
12	39	PLGJ3BP19-20C2	Aakar Synthetics	CREDIT NOTE	232.00
13	40	PLGJ3CP19-20C3	Aalidhra Techtex Pvt. Ltd.	CREDIT NOTE	232.00
14	41	PLGJ3EP19-20C4	ABC Bearings Ltd	CREDIT NOTE	232.00
15	42	PLGJ3GP19-20C5	ABG Shipyard Ltd.	CREDIT NOTE	232.00
					4,221.00

		REPOR	PARAMOUNT LIMITE FOR A-1 Ice Fa T FROM DATE: 07/04/2019	ctory	ł
			INVOICE STATEM	NENT	
#	ID	DOCNO	DOCDATE	DOCTYPE	AMOUNT
1	28	PLGJ3BP19-20126	12/12/2019	INVOICE	973.00
2	29	PLGJ3AP19-20127	12/12/2019	INVOICE	232.00
					1,205.00

				INVOICE REGISTER	
#	ID	DOCNO	DOCDATE	PARTY	AMOUNT
1	1	SI/1/19-20	12/11/2019 12:53:16	Canton Laboratories Pvt. Ltd. Unit-1	8,136.00
2	2	SI/2/19-20	13/11/2019 16:04:20	Jayco Synthetics	9,298.00
3	3	SI/3/19-20	14/11/2019 10:40:28	Banco Alumium Ltd.	4,130.00
4	4	SI/4/19-20	14/11/2019 10:58:08	The Hutti Gold Mines Company Limited	5,404.00
5	5	SI/5/19-20	14/11/2019 11:59:44	ADF Foods Limited-DTA Division	7,139.00
8	6	SI/6/19-20	14/11/2019 12:45:17	WESTERN RAILWAY -Sabarmati	1,841,00
7	7	SI/7/19-20	14/11/2019 20:24:55	INDO AMINES LIMITED-Savli	542,800.00
8	8	SI/8/19-20	15/11/2019 11:02:12	HUNTSMAN INT.(INDIA) PVT LTD	30,680.00
9	9	SI/9/19-20	18/11/2019 10:51:49	Huntsman International (India) Pvt. Limited	4,838.00
10	10	SI/10/19-20	18/11/2019 11:03:30	Sterling Biotech Ltd-Masar	14,728.00
11	11	SI/11/19-20	18/11/2019 11:11:48	Meens Circuits Pvt. Ltd.	38,232.00
12	12	SI/12/19-20	18/11/2019 11:32:40	Huntsman International (India) Pvt. Limited	25,657.00
13	13	SI/13/19-20	18/11/2019 12:50:38	Huntsman International (India) Pvt. Limited	20,576.00
14	14	SI/14/19-20	19/11/2019 10:55:13	ADF Foods Limited-DTA Division	75,756.00
15	15	SI/15/19-20	19/11/2019 11:10:37	Huntsman International (India) Pvt. Limited	13,334.00
16	16	SI/16/19-20	20/11/2019 11:16:21	Huntsman International (India) Pvt. Limited	40,002.00
17	17	SI/17/19-20	20/11/2019 11:55:27	Huntsman International (India) Pvt. Limited	6,230.00
18	18	SI/18/19-20	20/11/2019 12:06:11	Chemco Plastic India Pvt Ltd- Silvasa	8,779.00
19	19	SI/19/19-20	21/11/2019 10:48:18	Chemoo Plastic Ind. Pvt. Ltd.	13,169.00
20	20	SI/20/19-20	21/11/2019 11:39:17	Gulbrandsen Technologies (India) Pvt. Ltd.	814,200.00
21	21	SI/21/19-20	21/11/2019 12:17:34	Larsen & Toubro Limited	10,207.00
22	22	SI/22/19-20	21/11/2019 12:39:21	Larsen & Toubro Limited	3,150.00
23	23	SI/23/19-20	21/11/2019 12:48:44	GUJARAT STATE FERTILIZERS & CHEMICALS LIMITED	1,239.00
24	24	SI/24/19-20	27/11/2019 11:30:41	Chemco Plastic ind. pvt. Ltd. (SANAND)	657,260.00
25	25	SI/25/19-20	27/11/2019 11:44:39	Weatherford Drilling & Production services (India) Pvt. Limited-Unit-2	5,233.00
26	28	PLGJ3BP19-20/28	12/12/2019	A-1 loe Factory	973.00
27	29	PLGJ3AP19-20127	12/12/2019	A-1 Ice Factory	232.00
28	30	PLGJ3BP19-20128	12/12/2019	Askar Synthetics	232.00
29	31	PLGJ3CP19-20129	12/12/2019	Aslidhra Techtex Pvt. Ltd.	232.00
30	32	PLGJ3EP19-20(30	12/12/2019	ABC Bearings Ltd	232.00
31	33	PLGJ3GP19-20131	12/12/2019	ABG Shipyard Ltd.	232.00
32	34	PLGJ4EP19-20/32	12/12/2019	ACME Engineering & Febricators Pvt. Ltd.	232.00
					2,364,381.00

ITEMWISE QTYWISE REPORT - From:01/04/2019 To:31/03/2020

I	D	ITEMNAME	4/2019	5/2019	6/2019	7/2019	8/2019	9/2019	10/2019	11/2019	12/2019	1/2020	2/2020	3/2020	Total
3	}	100 Ltr HDPE Drum	0	0	0	0	0	0	0	0	5	0	0	0	5
4	ļ	10 Ltr HDPE Carboy	0	0	0	0	0	0	0	0	1	0	0	0	1
8	}	200 ltr HDPE Drum	0	0	0	0	0	0	0	0	1	0	0	0	1
3	32	Pressure sand filter	0	0	0	0	0	0	0	2	0	0	0	0	2
6	64	Reverse Osmosis Plant-3000 LPH	0	0	0	0	0	0	0	1	0	0	0	0	1
6	57	Reverse Osmosis Plant-6000 LPH	0	0	0	0	0	0	0	1	0	0	0	0	1
9	90	Chlorination chemical-Sodium Hypochloride-LR	0	0	0	0	0	0	0	240	0	0	0	0	240

Partywise Amountwise Total: 2489842 - From:01/04/2019 To:31/03/2020

I	D	CUSTOMERNAME	4/2019	5/2019	6/2019	7/2019	8/2019	9/2019	10/2019	11/2019	12/2019	1/2020	2/2020	3/2020	Total
1	1	A-1 Ice Factory	0	0	0	0	0	0	0	0	1205	0	0	0	1205
4	2	Aakar Synthetics	0	0	0	0	0	0	0	0	696	0	0	0	696
	3	Aalidhra Techtex Pvt. Ltd.	0	0	0	0	0	0	0	0	696	0	0	0	696
4	1	ABC Bearings Ltd	0	0	0	0	0	0	0	0	696	0	0	0	696
Ę	5	ABG Shipyard Ltd.	0	0	0	0	0	0	0	0	696	0	0	0	696
(6	ACME Engineering & Febricators Pvt. Ltd.	0	0	0	0	0	0	0	0	232	0	0	0	232
	34	Banco Alumium Ltd.	0	0	0	0	0	0	0	4130	0	0	0	0	4130
ļ	51	Canton Laboratories Pvt. Ltd. Unit-1	0	0	0	0	0	0	0	8136	0	0	0	0	8136

Access Document Specific Analytics Reports

DISCUSS Pending: 0 Issued: 42 Onhold: 0 Cancelled: 0 My Docs:1	STANDARD Daybook or Checklist Partywise Statements Typewise Registers Itemwise Registers Amoutwise Registers		ANAL Trends KF Pivot Cha Kanban S Field Anal Export To	rt tatus lysis		SALE Unde Penc	PORTS S INVOICE PRINTING er Packing ding Invoice O Tracking of Shippe	-		
D CUSTOMERNAME Last Month This Month & Change Trend	I Performance Report Amountwise - Last Year vs This Year CUSTOMERNAME Last Year[This Year] % Change[Trend]	INVOICE PIVOT CREDIT NOTE DEBIT NOTE				Invoice		Accounts Posting		>
1 Arite Fadory 0 0 %DOWN 1 2 Aalar Synthetics 0 0 %DOWN 1 3 Aalafar Textee PVL Ltd. 0 0 %DOWN 2 4 ABC Bearings Ltd 0 0 %DOWN 3 5 ABG Shipyard Ltd. 0 0 %DOWN 4 6 ACME Engineering & Febricators Pvt. Ltd. 0 0 %DOWN 5 34 Bacco Aumin Ltd. 0 0 %DOWN 5	A-1 Lee Factory 0 1205 120500H UP Adkar Synthetics 0 696 69600Pi UP Adiatina Techter, Pvt. Ltd. 0 696 69600Pi UP ABC Bearings Ltd 0 696 69600Pi UP ABC Bearings Ltd 0 696 69600Pi UP ABG Shipyard Ltd 0 696 69600Pi UP ABG Shipyard Ltd 0 696 69600Pi UP ABG Shipyard Ltd 0 0 22 2200Pi UP	DOCTYPE INVOICE	1	2019 11 AMOUNT (sum)	12 AMOUNT (sum)	863. <u>CONSIGNEE</u> FISHERMALL SOID:D-INVNO:SI/V3	841. <u>CONSIGNEE</u> ALLSHOPPE SHAW BIRD	^		^
S1 Canton Laboratories PVL Litk Unit-1 0 0 0%[DOVM) 341 55 Chenco Parsite Ind PVL Litk 0 0 0%[DOVM) 51 15 Chenco Parsite Ind PVL Litk 0 0 0%[DOVM) 51 16 Statema International (India) PVL Limited 0 0 0%[DOVM) 55 282/Hurtsman International (India) PVL Limited 0 0 0%[DOVM) 15:2 287/LPF Forois Limites/DTA Division 0 0 0%[DOVM) 12:3	Banco Alaminan Lit. 0 4130 413000% UP Canton Laboratories Pvt Lid. Unit-1 0 8136 813600% UP Chemos Planic Ind. Pvt Lid. 0 13169 1316900% UP Meena Circuits Pvt Lid. 0 38232 38232300% UP Chemos Patrice Match Lid. 0 38232 3822300% UP	INVOICE Canton Laboratories Pw Jayco Synthetics Banco Alumium Ltd.	vt. Ltd. Unit-: 8	2362016.000 8136.000 9298.000 4130.000	2365.000	Print Invoice	SOIDO-INVNO/SI/V3 Print Invoice	v		~
308[SHUBHALAKSHMI POLYESTERS LIMITED-DAHEJ UNIT 0 0%[DOWN 202] 327[Weatherind Dilling & Production services (India) Pvt. Limited-Unit-2 0 0%[DOWN 297] 349[Catandsen Technologies (India) Pvt. Limited-Unit-2 0 0%[DOWN 297] 349[Catandsen Technologies (India) Pvt. Limited-Unit-2 0 0%[DOWN 297] 359[InDO-ANINES JUMTED Savin 0 0 0%[DOWN 300]	Huntsman International (india) Ptt. Limited 0 110657 110657010 UP ADF Foods Limited-DTA 0 82895 8289500% UP SHUBHALAKSHMI POLYESTERS LIMITED-DAHEJ UNIT 0 29205 920500% UP Wentherford Drilling & Production services (India) Pvt. Limited-Unit-2 0 5233 523300% UP	Banco Aumium Ltd. The Hutti Gold Mines C ADF Foods Limited-DT/ WESTERN RAILWAY -Si	Company Lin 5 A Division 8			InLogistics 🔇	Delivered < Installation		Refunds	>
416[Chemco Plastic India Pirt Lid- Silvasa 0 0 0 (%DOWN 349) 263[ayro Synthetics 0 0 0 %DOWN 336] 502[WESTERN RALLWAY Sabarmat 0 0 0%DOWN 422] 511 [arsen 8 Tortion Limited 0 0 0%DOWN 172]	Gulbrandsen Technologies (India) Pvt. Ltd. 0 8142008[s1420000% UP IDDO ANITES LIMITED Serii 0 54280[s1420000% UP The Hutti Gold Mines Company Limited 0 5404 540400% UP Chemo Plasici India Pv1 Lidi Silvasa 0 8779 87790004 UP	INDO AMINES LIMITED HUNTSMAN INT.(INDIA Huntsman Internationa	A) PVT LTD	542800.000 30680.000		270. <u>PANVIN</u> A	428. <u>GameXtrer</u> ^ <u>Glorietta 3</u> Makati	↑ 72. <u>LAZADA FBL VIC SD</u> ▲ ↑ SHOP	Gadgetworld	
BT3GUUARAT STATE FERTILZERS & CHEMICALS LIMITED 0 0 0%DOWN 5206 ST3GUUARAT STATE FERTILZERS & CHEMICALS LIMITED 0 0%DOWN 5206 582 ST4OHON PROFILE 0 0 0%DOWN 582 582 ST4OHONO PROFILE 0 0 0%DOWN 582 582 ST4OHONO PROFILE 0 0 0%DOWN 561	Jayco Synthetics 0 9228 925900% UP WESTERN RAIL WAY -Sabarmati 0 1441 184100% UP Larsen & Toubro Limited 0 13357 13357100% UP HUNTSMAN INT. (INDIA) PVT LTD 0 30680 5068000% UP	Huntsman Internationa Sterling Blotech Ltd-Mi Meena Circuits Pvt. Ltd Chemco Plastic India P	lasar 1	14726.000 38232.000		SOID:5870- LRNO: VEHICLENO:	SOID:237-LRNO: VEHICLENO: 9537	SOID:9-INVNO:SI/V1/00002/16 17 DT:01/08/2016-Amt:798- DueOn:15/09/2016 09:28:46 Show SalesVoucher	ID:1603 Show 80.LAZADA - MP3MIC	
614	GUIARAT STATE FERTILIZERS & CHEMICALS LIMITED 0 1239 123900% UP Chemco Plastic ind, pvt. Ltd. (SANAND) 0 657260165726000% UP MOIL LIMITED 0 94400 944000% UP	Culbrandson Technolog		13169.000		11720220-1	432.GameXtrer	72. <u>LAZADA FBL VIC SD</u>	Accessories and TV Baazar	

Access Document Specific Customized and Print Reports

DISCUSS	STANDARD	ANALYTICS	REPORTS	
Pending: 0	aybook or Checklist	<u>Trends KPI</u>	SALES INVOICE PRINTING	
Issued: 42	artywise Statements	<u>Pivot Chart</u>	Under Packing	
Onhold: 0	ypewise Registers	<u>Kanban Status</u>	Pending Invoice	
Cancelled: 0	emwise Registers	Field Analysis	SRNO Tracking of Shipped products	
My Docs:1	moutwise Registers	Export To Excel		

MobileERP PARAMOUNT LIMITED

My Activities Reporting(14)

My Employee SelfService

睂

÷

 \sim

Ţ

m

\$**2**5

Ľ

8

<u>ocuments</u>										GSTIN :24 PANNO:A			123			cate 🗌 cate 🗌
🖌 🖋 Sales Order (26)		o:SO-00018/19-20				Р	roform	a Invoic	9					e:PRODUCT pply: 11/01/	2019	
NO:17 🗣	SOD	ate:25/10/2019 12:19:29	Customer										Ship to	ppiy. 11/01/	2013	
NO:8 🗣 NO:23 🗣 NO:11 🗣	Addres State:E State C	Dada Nagar and Haveli														
🖌 🗎 <u>NO:5</u> 🗣	Sr.No.	Description of Goods	HSN / SAC	01/1	IOM Rate	Total ()iscount Ott	er Charnes T	avableValue	CGST/U			ST Amount R	IGST ate % Amou		Amount
NO:24 🗨	1	20Inchx4.0Inch PP Wound Filter - 05 Micr	on 84219900	4	Nos 910.0	0 3,640.00	0.00	0.00	3,640.00	0	0.00	0	0.00	18 655.	00 655.0	0 4,295.00
NO:6 오	2	20 inch x 4 inch filter bag-30 micron	84219900	4	Nos 950.0	0 3,800.00	0.00	0.00	3,800.00	0	0.00	0	0.00	18 684.	00 684.0	0 4,484.00
NO:1 🗣																
NO:25 🗪																
NO:18 🗣																
NO:14 🗣																
NO:21 🗣																
🖌 🗎 <u>NO:9</u> 🗨																
NO:3 🗣																
NO:15 🗨																
NO:19 🗣																
NO:12 🗣																
NO:4 🗣																
NO:2				8												
NO:13 🗣	Value ((In Words): Eight Thousand Seven Hund	Total red and Sever		ine Only	7,440.00	0.00	0.00	7,440.00	ll	0.00		0.00	1,339.		08,779.00 ₹8,779.00
NO:22 🗣										Fo						
NO:10 🗣																
NO:16 🗨	Payme	nt Terms:Against Document Through Ba t to Vadodara Jurisdiction	nk				6	any Seal		Authorize						
NO:20	Subjec	t to vadodara Jurisdiction				1	Comp	any sear		Authorize	eo Signa	tory				
NO:26 🗨	Print	t this page														
NO:7																
Project (1)																

Report for Month 11 and Year 2019 Number of State/UT Integrated Outward/Inward Supply Type Taxable Value Central Tax Cess Records Tax Тах 8 2 3 4 5 7 3A- Supplies to unregistered persons/consumers (B2C) 0.00 0.00 0.00 0.00 0.00 0.00 3B- Supplies to registered persons (B2B) 27.00 1,946,561.00 2,163.60 174,048.69 174,048.69 0.00 3C & 3D- Exports with/without payment of tax (EXP) 0.00 0.00 0.00 0.00 0 00 0 00 3E & 3F- Supplies to SEZ with/without payment of tax (SEZ) 0.00 0.00 0.00 0.00 0.00 0.00 3G- Deemed exports (DE) 0.00 0.00 0.00 0.00 0.00 0.00 Total Outward supplies (1 to 5) 27 1946561 2163.6 174048.69 174048.69 0 3,600.00 0.00 3H- Inward supplies attracting reverse charge (RCM) 1.00 40 000 00 0.00 3,600.00 0.00 0.00 3I- Import of services (IMPS) 0.00 0.00 0.00 0.00 3J- Import of goods (IMPG) 0.00 0.00 0.00 0.00 0.00 0.00 0.00 0.00 0.00 3K- Import of goods from SEZ units/developers (IMPG SEZ) 0.00 0.00 0 00 797,780.00 9,612.00 67,114.20 67,114.20 0.00 3L- Missing documents (provisional credit availed) 26.00 Total Liability excluding amendments, if any (6+7+8) 28 1986561 2163.6 177648.69 177648.69 0 4- Supplies made through e-commerce operators 0.00 0.00 0.00 0.00 0.00 0.00 3B. Amendment regular- registered persons (B2BA) 0.00 0.00 0.00 0.00 0.00 0.00 3B. Amendment (others)- registered persons (B2BAO) 0.00 0.00 0.00 0.00 0.00 0.00 3E &3F. Amendment- Supplies to SEZ with/without payment of tax 0.00 0.00 0.00 0.00 0.00 0.00 (SEZA) 0.00 0.00 3E&3G. Amendment- Deemed exports (DEA) 0.00 0.00 0.00 0.00

Annexure of Supplies (GST ANX-1)

REPORT RUN DATE AND TIME: 07/04/2020 12:19:45 Print this page

Total Liability including amendments, if any (12+14+15+16+17)

CUSTOMIZED REPORTS WITH DRILLDOWN

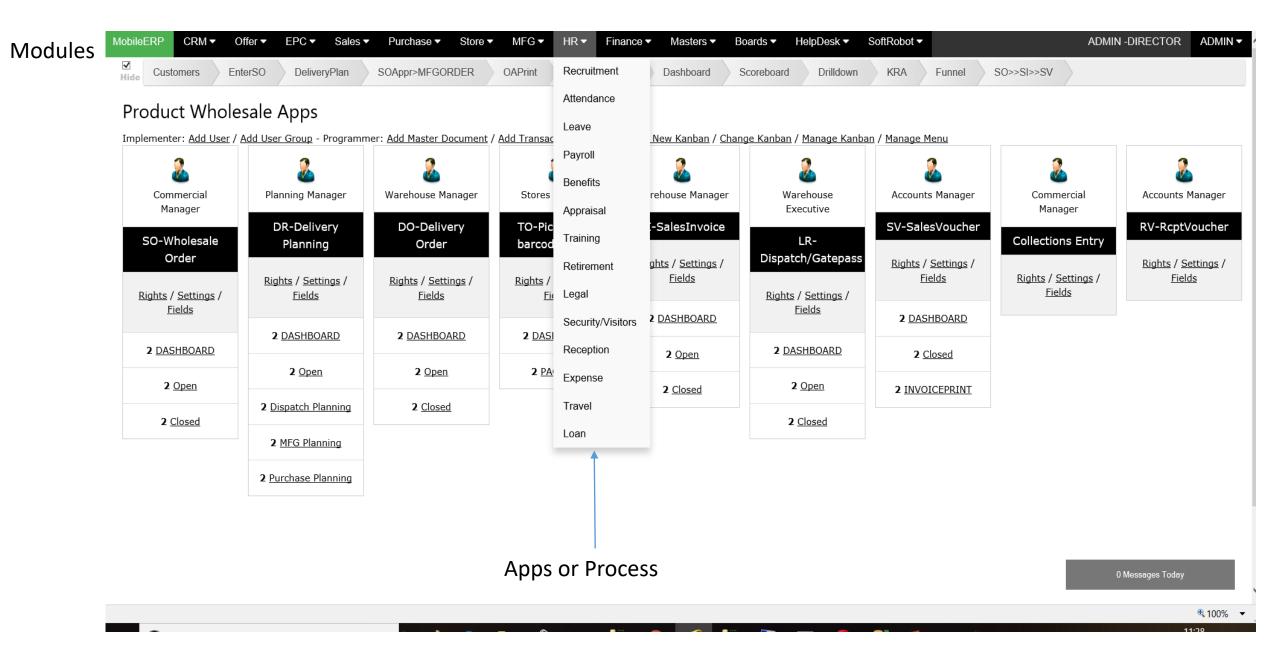
28

1986561

2163.6 177648.69 177648.69 0

PRINT REPORTS

Access any Module and Process in Company

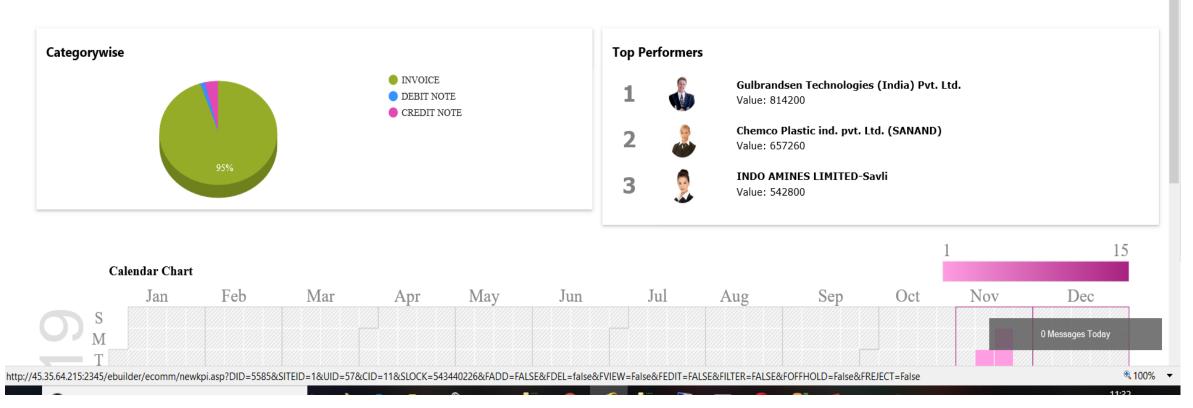


Access any document dashboards

MobileERP CRM	 Offer ▼ 	EPC ▼ Sales	 Purchase 	Store ▼	MFG 🕶	HR▼ Finance	 Masters • 	Boards 🔻	HelpDesk 🔻	SoftRobot 🕶			ADMIN -DIRECTOR	ADMIN -
Customers	EnterSO	DeliveryPlan	SOAppr>MFGORE	DER	OAPrint	ContractReview	Dashboard	Scoreboard	Drilldown	KRA	Funnel	SO>>SI>>SV		

SALES INVOICE

INVTYPEDESC	PREVIOUS YEAR	CURRENT YEAR	GROWTH
INVOICE	0	2364381	2364381
DEBIT NOTE	0	30133	30133
CREDIT NOTE	0	95328	95328



Customized KPI & 6Sigma Graphic Scoreboard

										0
EmployeeName										
CompanyName								MySales		
	\$ 340k	\$ 300k	\$	298k	\$ 2	298k				
👑 April 1, 1988	4 S TOR	4 300K	4	2500	Υ·			97		
	34 Quotes	10 Orders	9 0	elivery)	9 Invo	vice				
🜲 My Alerts								Target:100		
Work Escalation	Major Outstanding									
20 Items below ROP Level	Custom		stomer2		Customer3					
10 customer complains received	200000	40	0000		700000			Top 5 Customers 20% Customer giving 80% Sales		
Approvals Pending								Customer giving 80% Sales		
10 Sales Orders to Approve										
3 Quotations to Approve								29.2%		
6 Invoice to Approve	KPI Parameters	Period	Previous	Current Gro	wth/Trends			45.8%		
Data Entry Pending	1 Leads	This Month vs Last Month	20,000	22,400 🔶	12.0%					
120 orders to deliver	2 Offers	This Month vs Last Month	30,000	27,000 🕈	-10%					
128 invoice to create	3 Sales	This Month vs Last Month	20,000	20,000	0%					
		This Month vs Last Month	40,000	32,000 +	-20%					
Party Pending	4 Invoice									
30 orders without PO		This Month vs Last Month	10,000	15.000 🔶	50.0%					
30 orders without PO 34 invoice payments	4 Invoice 5 Receipts		10,000	15,000 🔺	50.0%				_	
 30 orders without PO 34 invoice payments Performance Failure			10,000	15,000 🔶	50.0%					
30 orders without PO 34 invoice payments Performance Failure 30 orders delayed	5 Receipts					% Yield%	5 Sigma	Top 5 products 20% Products giving 80% Sales		
30 orders without PO 34 invoice payments Performance Failure 30 orders delayed 20 orders cancelled	5 Receipts	This Month vs Last Month ers Target Baseline			DPMO Defect	% Yield% 6 94	_			
30 orders without PO 34 invoice payments Performance Failure 30 orders delayed 20 orders cancelled Work Efficiency	5 Receipts 6Sigma Paramet	This Month vs Last Month ers Target Baseline	Defects Op	oportunities 1,850	DPMO Defect		3.25			
30 orders without PO 34 invoice payments Performance Failure 30 orders delayed 20 orders cancelled Work Efficiency Avg Order to Invoice 3 days	5 Receipts 6Sigma Paramet 1 24/7 Inquiry response	This Month vs Last Month ers Target Baseline e Complete in 1 day	Defects Op 110	pportunities 1,850 720	DPMO Defect 6,000	6 94	4 3.25 7 4.1	Products giving 80% Sales		
 30 orders without PO 34 invoice payments Performance Failure 30 orders delayed 20 orders cancelled Work Efficiency Avg Order to Invoice 3 days Avg Order to Cash 30 days	5 Receipts 6Sigma Paramett 1 24/7 Inquiry respons 2 OA response	Target Baseline e Complete in 1 day Complete in 2 day Delays < 1 day	Defects Op 110 22	pportunities 1,850 720	DPMO Defect 6,000	6 94 3 97	4 3.25 7 4.1 4 3.25	Products giving 80% Sales		
30 orders without PO 34 invoice payments Performance Failure 30 orders delayed 20 orders cancelled Work Efficiency Avg Order to Invoice 3 days	5 Receipts 6Sigma Paramett 1 24/7 Inquiry response 2 OA response 3 Ontime Delivery	Target Baseline e Complete in 1 day Complete in 2 day Delays < 1 day	Defects O1 10 22 11	portunities 1,850 720 185	DPMO Defect 6,000	6 94 3 97 6 94	4 3.25 7 4.1 4 3.25	Products giving 80% Sales		Č.

Customized TopX and Performance Scorecard

Campaign -	YEAR: 2020 SHOW	* All Amounts in Speedom	neter are in Rs. Lakhs	sters ▼ Boards ▼ Help	Desk ▼ SoftRobot ▼		ADMIN -DIRECTOR	
TOP5 LEADS		TOP5 OFFERS		TOP5 ORDERS		TOP5 RETURNS		
COMPANYNAME	AMOUNT	COMPANYNAME	AMOUNT	CUSTOMERS	AMOUNT	CUSTOMERS	AMOUNT	
TOP5 CUSTOMERS		TOP5 ITEMS		TOP5 SALESPERSON		TOP5 CUSTOMERTYPE		
CUSTOMERS	AMOUNT	ITEMNAME	AMOUNT	SALESMEN	AMOUNT	ТҮРЕ	AMOUNT	

Q

0 Messages Today

Customized Augmented BI Search bots & Chat bots

-		d BI Chatbo	JL							* <u>ڨ</u> *	Chatbot-Augmented Al Welcome ADMIN -DIRECTC What would you like to do?
how	delayed	ED - GUJARAT	✓ Task		This Month - M	Ionthly	⊻ B	iy User		ູດູ້	Chatbot: Select from belo Find Price Find Stock
	rds found. F ASKID	DOCDT	My Pg no: 0 Show	TITLE	CUSTOMERNAME	SUPPLIERNAME	USERNAME	EMPLOYEE	My Todo List		Who are on Leave Apply for Leave Submit my Expenses Which Products not doing v
2		12/11/2019 12:31:02 13/11/2019 12:17:59	Receipt Voucher Entry Receipt Voucher Entry	ACCOUNT	Canton Laboratories Pvt. Ltd. Unit-1 Jayco Synthetics		ACCOUNTS	Dikesh	ID Subject Delay Cliv		How to increase sales of pi What Pending work I have 1 Which messages I have too
3		13/11/2019 12:25:56 14/11/2019 10:36:29	Payment Voucher Receipt Voucher Entry	ACCOUNT	Banco Alumium Ltd.	Gopani Product Systems	ACCOUNTS	Dikesh Dikesh	<u>6</u> 123 2622 Do		ADMIN -DIRECTOR. Selected: Who are on Leave
6		14/11/2019 10:56:47 14/11/2019 11:51:11	Receipt Voucher Entry Receipt Voucher Entry	ACCOUNT	The Hutti Gold Mines Company Limited ADF Foods Limited-DTA Division		ACCOUNTS	Dikesh Dikesh	Ask Work Todo to 💙		Chatbot
8		14/11/2019 12:33:41 14/11/2019 20:22:19	Receipt Voucher Entry Receipt Voucher Entry	ACCOUNT	WESTERN RAILWAY -Sabarmati INDO AMINES LIMITED-Savii		ACCOUNTS ACCOUNTS	Dikesh Dikesh	TENDER -Kunal Kamalkar Pednekar 07/04/2020 Type Subject here.	▼ ⊼	Following 2 people on Leav
9 0 10		15/11/2019 10:56:37	Receipt Voucher Entry Receipt Voucher Entry when payments deposited	ACCOUNT	HUNTSMAN INT.(INDIA) PVT LTD Huntsman International (India) Pvt. Limited		ACCOUNTS	Dikesh	Type message	^	
	~				eport generated on 07/04/2020 10:5	56:47		Uncar	Send	V Your An	swer



UNIQUE FEATURES

- Only ERP with built in Project Management Features like MS Project
- Only ERP with built in Kanban Features like Trello or Jira
- Only ERP with built in Activity Tracking like Wrench or MS Sharepoint
- Only ERP with built in Full fledge true Workflow Management like IBM Notes
- Only ERP with built in Incoming Email Management and Filing System.
- Only ERP with built in Activity Based Real Time Cost Tracking with delays
- Only ERP with built in Activity Based Billing and Profitability Tracking
- Only ERP which supports new GST Reporting and Filing
- Only ERP with built in Chat, Chat bot, Chatter, Search bot and Augmented BI
- Only ERP where you can track every costs at every point and control it.
- Only ERP that has true MRP AND PERT/CPM based Project Planning integrated
- Only ERP that has built in drill down and all standard reports of SAP, NetSuite, Tally or MS Dynamics
- Only ERP that has built in 8020/6Sigma/KPI Scoreboards and Powerful Dashboards.
- Only ERP that covers special industries like EPC, Infra, RealEstate, Maintenance, CylinderGas, Textile, Retail, Wholesale, Warehouse, eCommerce, Furniture, Oil&Gas, Chemicals, Pharma, Manufacturing etc.
- Only ERP in market that can tell how much actual hours your employees work and how much free time available with every employee to make them more productive and deliver more result with same costs.